

The second quarter of 2023 saw notable progress in PPHI Sindh's healthcare efforts, as outlined in their newsletter. They celebrated the first successful Cesarean Section performed at the RHC Bhan Saeedabad, Jamshoro, along with the expansion of healthcare services in Sehwan, where 22 new healthcare facilities became operational. The statistics for April to June 2023 are as follows:

- OPD Visits and New Cases: A total of 8.69 Million OPD visits were recorded during the quarter, with 5.6 Million new cases and 2.98 Million follow-up cases.
- Deliveries and Maternal Health: The program managed 78,880 deliveries, including 2,272 Cesarean sections (CS). There were 175,622 ANC-1 visits and 451,030 ANC-1 revisit cases.
- Family Planning Services: FP visits reached 254,344, while the consumption of short-acting commodities included 69,303 OCPS and 18,404 IUCDs. Additionally, there were 105,510 injectables administered.
- Hepatitis Screening and Vaccination: Hepatitis-C and B screening showed progress with a total of 567,746 and 568,855 tests respectively. The hepatitis-B vaccine was administered with 38,154 doses in this period.
- Nutrition Services: The Accelerated Action Plan (AAP) continued to combat child malnutrition with 898 OTP sites across 21 districts. A total of 59,649 children were admitted for treatment, with successful recovery, transfers, and exits recorded.
- Nutrition Stabilization Centers (NSCs): NSCs handled severe malnutrition cases complicated by medical issues, and 2,665 children were admitted during the quarter, with successful recoveries, medical transfers, and exits.
- Health Education Sessions: Comprehensive health education sessions reached over 323,126 participants, addressing topics such as infant and young child feeding (IYCF), antenatal and postnatal care (ANC/PNC), tetanus vaccination (TT), and other health topics.

- Commodity Consumption: There was effective consumption of commodities like Ready-to-Use Therapeutic Food (RUTF), F-75, F-100, and essential medicines.
- Health Facility Tele-Monitoring: A total of 362 calls were made to monitor health facilities, with 307 facilities monitored across different regions.
- EPI and UC Categories: Immunization efforts were outlined by district and UC categories (Urban Centers), showcasing progress in vaccination coverage.

This comprehensive summary highlights the significant accomplishments, initiatives, and healthcare services provided by PPHI Sindh during the second quarter of 2023. The organization's efforts encompassed a wide range of healthcare services, from maternal health and family planning to nutrition stabilization and education sessions.

ACHIEVEMENTS

- First Cesarean Section has been performed at PPHI Sindh's RHC Bhan Saeedab ad, DO Jamshoro in June 2023.
- PPHI Sindh successfully took over 22 HFs in Sehwan

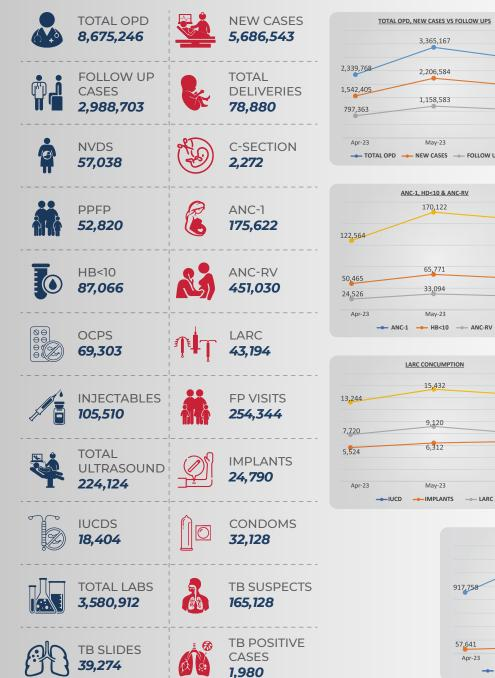
ADDRESS

PPHI Sindh Head Office, Bunglow C27/1, Block-2, Clifton, Karachi. Phone: (+92-21) 35872214, 35364045 E-mail: info@pphisindh.org Website: www.pphisindh.org

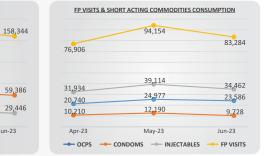
FOR COMPLAINTS & SUGGESTIONS

Web: http://complaints.pphisindh.org Helpline: 0800-77755 Whatsapp: 0300-7267744 E-mail: helpline@pphisindh.org

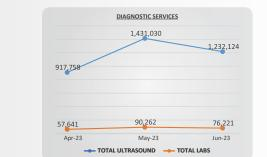
Quarter's Progress at a Glance



| UPS | тот | AL DELIVERIES, NVDS, CS & P | PFP |
|-------------|---------|-----------------------------|-----------|
| | | | 40,663 |
| 2,970,311 | | 31,639 | |
| 1,937,554 | 19,064 | 19,153 | 20,247 |
| 1,032,757 | 18,411 | 18,380 | |
| | 10,145 | | 11,036 |
| | 650 | 772 | 850 |
| Jun-23 | Apr-23 | May-23 | Jun-23 |
| OW UP CASES | TOTAL D | ELIVERIES NVDS | CS 🔶 PPFP |
| | | | |
| | | | |





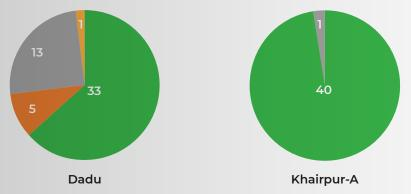


Jun-23

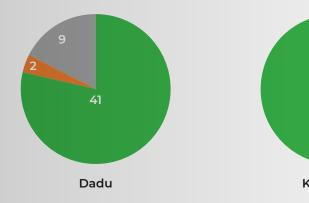
| | HEPATITIS SCREENING & VACCINATION | | | | | | | | | | | | |
|----------------|-----------------------------------|------------|--------------------|--------------|----------------------------|--------------------|--------------------------|--------------|------------|---------|--|--|--|
| | Total Part-1: Hepatitis-C | | | Total | Part-2: Hepa | titis-B | | Part-3: Vaco | ine Report | | | | |
| Region | Total Hepatitis-C Progress | | | Total H | Total Hepatitis-B Progress | | | Dos | ses | | | | |
| | Test Done | Reactivate | Positivity Rate | Test Done | Reactive | Positivity Rate | Children <12 (OPD+GP) | Adult | MH + FP | Total | | | |
| RO I | 112,429 | 7,516 | 6.69% | 112,551 | 1,548 | 1.38% | 41,442 | 98,391 | 19,073 | 158,906 | | | |
| RO II | 108,266 | 4,713 | 4.35% | 108,369 | 1,580 | 1.46% | 56,507 | 105,298 | 24,318 | 186,123 | | | |
| RO III | 134,484 | 8,229 | 6.12% | 135,365 | 2,770 | 2.05% | 81,847 | 124,068 | 23,451 | 229,366 | | | |
| RO IV | 132,261 | 10,394 | 7.86% | 132,261 | 3,234 | 2.45% | 46,907 | 127,826 | 18,438 | 193,171 | | | |
| RO V | 80,306 | 7,302 | 9.09% | 80,309 | 2,049 | 2.55% | 34,999 | 78,803 | 16,578 | 130,380 | | | |
| Grand Total | 567,746 | 38,154 | 0 | 568,855 | 11,181 | 0 | 261,702 | 534,386 | 101,858 | 897,946 | | | |

RO = Regional Office

EPI - VLMIS S.No. District Cat-1 1 Dadu 33 2 Khairpur-A 40 3 33 Khairpur-B 106 Total

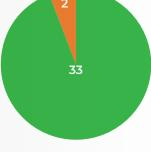


| | EPI - ZM UC CATEGORIES | | | | | | | | | | | |
|-------|------------------------|-------|-------|-------|-------|--|--|--|--|--|--|--|
| S.No. | District | Cat-1 | Cat-2 | Cat-3 | Cat-4 | | | | | | | |
| 1 | Dadu | 41 | 2 | 9 | 0 | | | | | | | |
| 2 | Khairpur-A | 40 | 0 | 1 | 0 | | | | | | | |
| 3 | Khairpur-B | 35 | 0 | 0 | 0 | | | | | | | |
| | Total | 116 | 2 | 10 | 0 | | | | | | | |

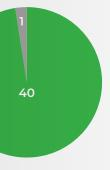


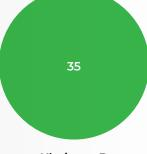
| | HEALTH FACILITY TELE MONITORING SYSTEM | | | | | | | | | | |
|-------|--|----------------|-------------|---------------------|--|--|--|--|--|--|--|
| S.No. | Region | Total Monitors | Total Calls | Total HFs Monitored | | | | | | | |
| 1 | Head Office | 10 | 146 | 123 | | | | | | | |
| 2 | Hyderabad | 4 | 69 | 57 | | | | | | | |
| 3 | Larkana | 2 | 18 | 17 | | | | | | | |
| 4 | Mirpurkhas | 3 | 71 | 57 | | | | | | | |
| 5 | SBA | 2 | 35 | 31 | | | | | | | |
| 6 | Sukkur | 3 | 23 | 22 | | | | | | | |
| | Grand Total | 24 | 362 | 307 | | | | | | | |
| | | | | | | | | | | | |

| 5 1 | | | | | | | | | | |
|-----|-------|-------|-------|--|--|--|--|--|--|--|
| | Cat-2 | Cat-3 | Cat-4 | | | | | | | |
| | 5 | 13 | 1 | | | | | | | |
| | 0 | 1 | 0 | | | | | | | |
| | 2 | 0 | 0 | | | | | | | |
| | 7 | 14 | 1 | | | | | | | |



Khairpur-B





Khairpur-A

Khairpur-B

| | Pro | | port of La l to June 2 | | łCs | | | | | | | | | | | | | |
|----------------------------|--------|--------|----------------------------------|-------|-------|------|-------|-----------|------|-------|-------|------|--------|-----------|--------|-------|----------|-------|
| RHC Name | | OPD | | | ANC-1 | | | DELIVERIE | S | FAM | | ING | | LAB TESTS | 5 | U | LTRASOUN | ID |
| | April | May | June | April | May | June | April | May | June | April | May | June | April | May | June | April | May | June |
| RHC Bhit Shah | 13,322 | 19,937 | 19,427 | 282 | 446 | 363 | 142 | 176 | 149 | 231 | 829 | 375 | 3,767 | 5,932 | 4,994 | 865 | 1,262 | 2,096 |
| RHC Bulri Shah Karim | 7,484 | 9,325 | 8,135 | 171 | 258 | 320 | 72 | 81 | 74 | 284 | 221 | 300 | 2,268 | 3,675 | 3,050 | 203 | 341 | 361 |
| RHC Chamber | 7,617 | 9,004 | 8,857 | 225 | 378 | 291 | 13 | 14 | 19 | 109 | 138 | 83 | 3,164 | 5,795 | 4,505 | 470 | 869 | 674 |
| RHC Chohar Jamali | 15,029 | 5,580 | 16,126 | 155 | 178 | 112 | 46 | 44 | 50 | 103 | 233 | 82 | 2,861 | 2,266 | 1,509 | 630 | 612 | 521 |
| RHC Daur | 11,252 | 14,775 | 15,105 | 165 | 194 | 189 | 23 | 26 | 46 | 161 | 401 | 208 | 3,809 | 72,510 | 6,252 | 478 | 802 | 1,048 |
| RHC Garhi Hassan | 3,909 | 6,892 | 6,071 | 124 | 206 | 168 | 82 | 43 | 52 | 168 | 112 | 97 | 1,902 | 3,666 | 2,805 | 77 | 162 | 118 |
| RHC Gerello | 4,881 | 6,301 | 6,098 | 106 | 151 | 152 | 41 | 39 | 45 | 106 | 253 | 100 | 2,566 | 4,142 | 5,556 | 0 | 0 | 0 |
| RHC Ghari Khuda Bux Bhutto | 9,648 | 13,852 | 13,116 | 167 | 260 | 232 | 14 | 11 | 23 | 86 | 40 | 102 | 3,127 | 6,026 | 7,130 | 150 | 200 | 228 |
| RHC Halani | 10,706 | 19,393 | 24,936 | 92 | 191 | 84 | 25 | 21 | 35 | 82 | 171 | 120 | 2,732 | 6,294 | 5,450 | 240 | 552 | 535 |
| RHC Jaffar Khan Laghari | 3,138 | 3,816 | 3,361 | 63 | 75 | 89 | 2 | 8 | 8 | 46 | 96 | 60 | 1,990 | 2,432 | 2,447 | 0 | 87 | 0 |
| RHC Jam Nawaz Ali | 3,729 | 3,786 | 2,808 | 117 | 185 | 118 | 14 | 16 | 10 | 50 | 245 | 48 | 2,113 | 2,619 | 2,899 | 115 | 168 | 215 |
| RHC Jhangara | 3,424 | 5,198 | 4,844 | 150 | 49 | 78 | 23 | 15 | 13 | 49 | 295 | 75 | 928 | 1,439 | 1,184 | 0 | 147 | 70 |
| RHC Jhudo | 6,438 | 8,758 | 7,295 | 134 | 146 | 130 | 112 | 83 | 113 | 160 | 1,304 | 286 | 3,342 | 3,555 | 2,932 | 169 | 281 | 306 |
| RHC Kario Ganhwar | 4,932 | 7,550 | 7,002 | 93 | 122 | 96 | 43 | 33 | 37 | 81 | 99 | 99 | 1,845 | 3,729 | 3,155 | 196 | 23 | 0 |
| RHC Khanpur | 10,969 | 18,038 | 19,689 | 270 | 536 | 531 | 29 | 28 | 32 | 74 | 621 | 254 | 5,573 | 11,084 | 8,329 | 213 | 602 | 623 |
| RHC Khokhrapar | 3,359 | 4,812 | 4,559 | 52 | 60 | 69 | 12 | 14 | 22 | 90 | 116 | 109 | 750 | 1,512 | 2,984 | 62 | 57 | 54 |
| RHC Nasirabad | 9,706 | 13,113 | 13,629 | 192 | 211 | 205 | 109 | 70 | 61 | 186 | 58 | 141 | 2,507 | 6,737 | 5,782 | 0 | 123 | 0 |
| RHC Nindo | 7,780 | 7,486 | 7,215 | 124 | 245 | 144 | 27 | 24 | 49 | 99 | 122 | 96 | 1,944 | 5,009 | 3,517 | 83 | 222 | 158 |
| RHC Old Thaana | 2,226 | 4,813 | 3,673 | 268 | 376 | 296 | 78 | 104 | 58 | 128 | 218 | 116 | 2,018 | 2,312 | 2,794 | 0 | 396 | 242 |
| RHC Pir Jo Goth | 13,193 | 24,164 | 19,777 | 216 | 510 | 313 | 65 | 48 | 76 | 204 | 833 | 319 | 8,687 | 15,731 | 13,745 | 336 | 701 | 333 |
| RHC Rehri Mirani | 4,228 | 9,391 | 6,469 | 58 | 181 | 101 | 9 | 7 | 8 | 125 | 329 | 64 | 628 | 1,974 | 1,490 | 171 | 324 | 173 |
| RHC Tando Jam | 16,015 | 22,587 | 20,520 | 231 | 413 | 361 | 115 | 139 | 143 | 223 | 742 | 302 | 3,574 | 5,813 | 5,459 | 738 | 1,071 | 984 |
| RHC Islamkot | 7,390 | 10,478 | 7,543 | 381 | 683 | 421 | 78 | 106 | 131 | 81 | 370 | 129 | 7,339 | 10,399 | 7,841 | 681 | 1,221 | 868 |
| RHC Kheensar | 2,852 | 3,808 | 3,737 | 267 | 350 | 339 | 56 | 60 | 78 | 52 | 194 | 49 | 2,397 | 3,118 | 3,164 | 97 | 108 | 45 |
| RHC Tangwani | 7,646 | 7,003 | 6,427 | 98 | 180 | 106 | 114 | 117 | 111 | 203 | 199 | 182 | 4,005 | 5,193 | 3,720 | 58 | 99 | 94 |
| SGH Ibrahim Hyderi | 11,913 | 15,324 | 14,551 | 127 | 286 | 254 | 13 | 12 | 21 | 31 | 40 | 32 | 1,763 | 3,839 | 4,457 | 378 | 588 | 563 |
| SGH Jannat Gull | 4,958 | 9,190 | 7,339 | 152 | 2,527 | 213 | 71 | 64 | 57 | 169 | 283 | 146 | 1,646 | 3,865 | 2,193 | 430 | 925 | 494 |
| RHC Sita Road | 5,414 | 8,571 | 9,062 | 148 | 2,717 | 150 | 26 | 16 | 17 | 112 | 722 | 119 | 2,698 | 5,235 | 5,388 | 291 | 0 | 0 |
| THQ Dokri | 30,899 | 33,239 | 35,668 | 280 | 4,418 | 672 | 118 | 96 | 87 | 309 | 353 | 308 | 5,132 | 8,614 | 10,358 | 401 | 510 | 720 |
| THQ Ratodero | 11,739 | 17,004 | 21,027 | 307 | 451 | 657 | 67 | 67 | 58 | 228 | 264 | 191 | 15,284 | 21,788 | 19,543 | 490 | 635 | 1125 |
| THQ Arija | 7,172 | 10,563 | 10,242 | 213 | 2,089 | 407 | 14 | 16 | 14 | 131 | 141 | 112 | 3,539 | 5,625 | 5,921 | 222 | 145 | 275 |









ACCELERATED ACTION PLAN - AAP

Accelerated Action plan is implemented by PPHI Sindh in twenty-one districts with support of Government of Sindh. The Nutrition services for severely children under five years of age are rendered through a network of 898 Outpatient Therapeutic Programme (OTP) sites in twenty-one districts of Sindh, whereas, severely malnourished children without any concomitant medical complication are managed. Whereas, the severely malnourished children with any of the life threatening medical complication are transferred to Nutrition stabilization centers (NSCs) for the management of their associated medical illness. There are fifteen NSC wards established in twelve districts of Sindh.



Out-patient Therapeutic Programme-OTP

Out-patient Therapeutic Programme is a nutrition management services station, established at health facilities, where the children under five years of age are assessed for nutritional status, followed by registration of the identified severely malnourished children without complications with provision of ready to use therapeutic food and medicines. The performance of all OTP sites, for the reporting period, is summarized in the following table;

| S. No. | District | Total OTP Sites | Screened | SAM Enrolled | Cured | Defaulter | Death | Non Cured | Medical Transfer | Transfer to NSC | Moved Out |
|-----------|---------------------|--------------------|-----------|-----------------|--------|-----------|-------|--------------|---------------------|--------------------|--------------|
| 1 | Badin-A | 23 | 41,942 | 1,644 | 830 | 10 | 0 | 13 | 5 | 86 | 16 |
| 2 | Badin-B | 26 | 46,836 | 2,485 | 1,226 | 31 | 4 | 24 | 20 | 79 | 75 |
| 3 | Ghotki | 40 | 75,758 | 2,941 | 483 | 1 | 0 | 2 | 16 | 310 | 12 |
| 4 | Hyderabad | 40 | 109,104 | 2,904 | 1,955 | 19 | 2 | 12 | 16 | 134 | 40 |
| 5 | Jacobabad | 47 | 98,472 | 3,622 | 1,821 | 101 | 4 | 12 | 34 | 118 | 64 |
| 6 | Kashmore | 42 | 55,668 | 3,742 | 1,994 | 32 | 2 | 0 | 9 | 104 | 24 |
| 7 | Khairpur-A | 41 | 43,933 | 2,743 | 1,254 | 32 | 1 | 23 | 5 | 126 | 60 |
| 8 | Khairpur-B | 36 | 59,903 | 2,206 | 987 | 2 | 4 | 6 | 14 | 98 | 18 |
| 9 | Larkana | 47 | 58,531 | 2,204 | 1,183 | 124 | 2 | 4 | 11 | 169 | 32 |
| 10 | Matiari | 30 | 52,567 | 1,361 | 887 | 31 | 0 | 3 | 55 | 86 | 37 |
| 11 | Mirpurkhas-A | 20 | 41,565 | 1,759 | 932 | 34 | 0 | 8 | 2 | 61 | 14 |
| 12 | Mirpurkhas-B | 22 | 24,961 | 1,654 | 963 | 28 | 1 | 17 | 18 | 62 | 18 |
| 13 | Naushero Feroz | 51 | 73,821 | 2,981 | 1,453 | 31 | 0 | 19 | 14 | 178 | 78 |
| 14 | Kamber Shahdadkot | 40 | 52,544 | 2,339 | 1,625 | 62 | 3 | 7 | 7 | 146 | 12 |
| 15 | Sanghar-A | 36 | 73,184 | 2,375 | 1,036 | 16 | 0 | 25 | 10 | 154 | 33 |
| 16 | Sanghar-B | 29 | 46,140 | 1,282 | 742 | 22 | 1 | 9 | 23 | 58 | 63 |
| 17 | Shaheed benazirabad | 47 | 64,727 | 2,851 | 1,590 | 0 | 1 | 1 | 161 | 109 | 113 |
| 18 | Shikarpur | 52 | 58,589 | 3,078 | 1,242 | 12 | 2 | 6 | 26 | 107 | 18 |
| 19 | Sujawal | 25 | 26,962 | 1,210 | 581 | 10 | 1 | 6 | 5 | 20 | 7 |
| 20 | Sukkur | 44 | 68,326 | 2,835 | 1,946 | 60 | 0 | 54 | 36 | 195 | 33 |
| 21 | Tando Allahyar | 22 | 28,911 | 1,530 | 927 | 59 | 1 | 27 | 2 | 45 | 21 |
| 22 | Tando M. Khan | 16 | 37,249 | 1,678 | 800 | 24 | 5 | 18 | 8 | 64 | 39 |
| 23 | Tharparkar | 62 | 75,339 | 3,971 | 2,334 | 120 | 7 | 140 | 4 | 294 | 128 |
| 24 | Thatta | 30 | 38,820 | 1,714 | 752 | 25 | 0 | 31 | 18 | 56 | 8 |
| 25 | Umerkot | 30 | 49,874 | 2,540 | 1,222 | 8 | 3 | 13 | 12 | 91 | 25 |
| | Total | 898 | 1,403,726 | 59,649 | 30,766 | 840 | 44 | 480 | 531 | 2,950 | 988 |

Nutrition Stabilization Center-NSC

There are fifteen, well equipped, Nutrition Stabilization Centres established in DHQs, THQs and tertiary care hospitals of twelve districts of AAP). In NSCs, acutely malnourished children, who are suffering from the medical complications like severe diarrhoea, pneumonia, typhoid, meningitis and other fatal diseases, are medically and nutritionally managed. The complication specific treatment and nutrition management is provided as per WHO standards with F-75 & F-100 therapeutic milk, medicines and RUTF. The average length of stay of a child in the NSCs is around 06 days. The enrolled children are either referred from the OTP sites, from community by the outreach partners, or from the OPDs of the respective hospitals where NSCs are established. After the management of medical complications, the children are discharged from the NSC and referred to their nearest OTP site for outdoor nutrition management.

The NSCs are managed through integrated approach, where the space for the ward is provided by the hospital administration, the commodities i.e. therapeutic milk powder (F-75 & F-100), RUTF, NSC kit, staff training and reporting tools are provided by AAP Health department. The development of infrastructure, furniture, human resource, protocols of management and monitoring is the responsibility of PPHI Sindh. The performance of NSCs for the reporting period is tabulated below;

| S. No. | District | Admission April - June 2023 | Cure | LAMA | Death | Non Cured | Transfer Out |
|-----------|------------------|-----------------------------------|-------|------|-------|-----------|--------------|
| 1 | Badin-A | 135 | 103 | 22 | 2 | 0 | 17 |
| 2 | Ghotki | 133 | 126 | 0 | 0 | 0 | 9 |
| 3 | Hyderabad (2) | 308 | 279 | 19 | 0 | 0 | 26 |
| 4 | Kashmore | 64 | 66 | 1 | 0 | 0 | 1 |
| 5 | Khairpur-A | 234 | 236 | 0 | 0 | 0 | 9 |
| 6 | Mirpurkhas-A | 149 | 141 | 5 | 0 | 0 | 12 |
| 7 | Naushehro Feroze | 164 | 148 | 15 | 0 | 0 | 14 |
| 8 | Sanghar-A | 310 | 318 | 0 | 0 | 0 | 1 |
| 9 | SBA | 155 | 148 | 1 | 0 | 0 | 13 |
| 10 | Sukkur | 195 | 183 | 0 | 0 | 0 | 22 |
| 11 | Tharparkar (3) | 363 | 337 | 13 | 5 | 0 | 29 |
| 12 | Umerkot | 113 | 108 | 0 | 2 | 0 | 7 |
| | Total | 2,323 | 2,193 | 76 | 9 | 0 | 160 |



Referral from outreach partners (LHWs &CHWs)

The outreach partners of AAP programme are designated to visit household in the community, assess children under five years of age and Pregnant and Lactating Women (PLWs), and refer the malnourished children to nearby OTP site for management. The details of referral from outreach partner and their share in total admission of the children are summarized below:

| S. | District | Total Refe | rred Cases | |
|-----|--------------------|------------|------------|--|
| No. | District | LHWs | CHWs | |
| 1 | Badin-A | 395 | 108 | |
| 2 | Badin-B | 622 | 187 | |
| 3 | Ghotki | 27 | 28 | |
| 4 | Hyderabad | 53 | 428 | |
| 5 | Jacobabad | 47 | 0 | |
| 6 | Kashmore | 64 | 191 | |
| 7 | Khairpur-A | 53 | 149 | |
| 8 | Khairpur-B | 45 | 205 | |
| 9 | Larkana | 21 | 17 | |
| 10 | Matiari | 249 | 0 | |
| 11 | Mirpurkhas-A | 108 | 19 | |
| 12 | Mirpurkhas-B | 118 | 27 | |
| 13 | Naushero Feroz | 99 | 77 | |
| 14 | Qambar Shahdadkot | 28 | 0 | |
| 15 | Sanghar-A | 156 | 184 | |
| 16 | Sanghar-B | 87 | 104 | |
| 17 | Shahed Benazirabad | 169 | 165 | |
| 18 | Shikarpur | 88 | 0 | |
| 19 | Sujawal | 70 | 0 | |
| 20 | Sukkur | 4 | 149 | |
| 21 | Tando Allahyar | 194 | 0 | |
| 22 | Tando M. Khan | 460 | 5 | |
| 23 | Tharparkar | 503 | 417 | |
| 24 | Thatta | 170 | 0 | |
| 25 | Umerkot | 584 | 271 | |
| | Total | 4,414 | 2,731 | |

Health Education Sessions

The health sessions are categorized as individual, family and group sessions. The nutrition assistant of the OTP site and MNCH staff of health facilities (FMO/LHV/CMW) conduct health sessions on daily basis and periodically in the community. The total of all the health sessions conducted during the reporting period in all districts are detailed below;

| Торіс | Health Education | IYCF | ANC/PNC TT Vaccination | |
|---------------------|---------------------|---------|---------------------------|--|
| No. of Sessions | 81,004 | 56,650 | 28,810 | |
| No. of Participants | 158,840 | 115,163 | 49,123 | |

Consumption of commodities

During the reporting period, the details of the consumption of the commodities in all programme implemented districts are tabulated below;

| S. No. | Commodity | Unit | Quantity |
|-----------|-----------------|--------|----------|
| 1 | RUTF | CTN | 49,701 |
| 2 | F-75 | Tin | 1,595 |
| 3 | F-100 | Tin | 947 |
| 4 | Tab Mebendazole | Tablet | 33,628 |
| 5 | Tab IFA | Tablet | 77,365 |



PPHI SINDH NEWSLETTER | VOL: 2 | APR - JUN 2023 | PAGE-8

Apart from routine monitoring visits of health facilities by PPHI Sindh district staff, the administrative and technical support of the nutrition services stations (OTP/NSC) is also assigned to district staff. The details of monitoring visits paid by the district staff during the reporting period is given below;

| S. No. | District | District Manager | District Nutrition Coordinator | MO-HQ | MNCH Coordinator | Ex-M&E |
|-----------|--------------------|---------------------|--------------------------------------|-------|---------------------|--------|
| 1 | Badin-A | 45 | 79 | 25 | 18 | 38 |
| 2 | Badin-B | 46 | 86 | 48 | 34 | 58 |
| 3 | Ghotki | 67 | 112 | 14 | 11 | 20 |
| 4 | Hyderabad | 13 | 73 | 11 | 4 | 10 |
| 5 | Jacobabad | 85 | 173 | 42 | 36 | 67 |
| 6 | Kashmore | 65 | 128 | 54 | - | 78 |
| 7 | Khairpur-A | 48 | 123 | 42 | 32 | 104 |
| 8 | Khairpur-B | 39 | 126 | 24 | 4 | 71 |
| 9 | Larkana | 41 | 122 | 45 | 34 | 106 |
| 10 | Matiari | 54 | 2 | 30 | 28 | 35 |
| 11 | Mirpurkhas-A | 40 | 58 | 32 | 35 | 50 |
| 12 | Mirpurkhas-B | 29 | 94 | 10 | 2 | 15 |
| 13 | Naushero Feroz | 78 | 130 | 59 | 35 | 82 |
| 14 | Qambar Shahdadkot | 43 | 73 | 29 | - | 54 |
| 15 | Sanghar-A | 64 | - | 19 | 22 | 45 |
| 16 | Sanghar-B | 65 | 92 | 35 | - | 46 |
| 17 | Shahed Benazirabad | 56 | 98 | 13 | 15 | 18 |
| 18 | Shikarpur | 58 | 117 | 42 | 26 | 42 |
| 19 | Sujawal | 43 | 33 | 40 | 34 | - |
| 20 | Sukkur | 78 | 94 | 25 | - | 51 |
| 21 | Tando Allahyar | 10 | 83 | 2 | 3 | 8 |
| 22 | Tando M. Khan | 36 | 90 | 23 | 30 | 15 |
| 23 | Tharparkar | 60 | 144 | 27 | 18 | 52 |
| 24 | Thatta | 44 | 102 | 55 | 30 | 64 |
| 25 | Umerkot | 73 | 7 | 42 | 2 | 60 |
| | Total | 1,280 | 2,239 | 788 | 453 | 1,189 |

The health department, Government of Sindh has decided to handover the Nutrition programme to PPHI Sindh from July 1, 2023 onwards, and now the whole programme is merged in core programme of the PPHI Sindh.

Impact of PPHI Sindh Nutrition Interventions



BEFORE

Monitoring visits

Future endeavor



BEFORE



AFTER

Progress of Research Wing

The purpose is to provide the progress of all activities executed by Research Wing during April – June 2022, along with its status. Following are the brief summary of activities;

be

| Research Proposals | Anemia Study proposal | Feedback taken on the proposal by Technical Wing and incorporate their feedback Finalized the questionnaire Submitted for IRB review and approval |
|---------------------------|---|---|
| | Training Evaluation proposal | Developed proposal of TE and shared with CA Meeting conducted with Technical Team conducted TW to provide required material for evaluation |
| DHIS | DHIS Analysis | Region wise trend analysis from Jan 2022 – Apr 2023 along with indicator wise analysis of bottom 5 performing districts were submitted to CA Working on May and June analysis |
| Routine Tasks | Scoring of Re-Assessment of WH survey | Scoring of district wise warehouses was developedScoring Sheet format was approved by CA |
| | MDA analysis | Conduct maternal mortality audit reviews and analysis along with the Health Services team A new format of data entry of maternal audit form discussed Analysis for the month of May and June is on going |
| | Strategic planning 2023 | Strategic planning of Research Planning has been developed and shared with all the HoWs Preservation prepared and share with CA Format revised and shared with HoWs |
| | Research article for publication | Manuscript on "Provider's competency in provision of MNCH service at primary care level facilities of Sindh, Pakistan" was submitted in Eastern Mediterranean Journal for publication Under editorial review |
| Research Collaboration | AKU –CHS and PPHI Sindh research collaboration Initiative | Preliminary Analysis of malaria shared CHS team is willing to present the data analysis to PPHI Sindh |
| | Research collaboration with APPNA Institute and PPHI Sindh has been initiated | In Process |

| | Total Number of Trainings Conducted from April - June 2023 | | | | | | |
|-------|--|----|-------|--|--|--|--|
| S.No. | o. Region Total Trainings Conducted Total Participants Train | | | | | | |
| 1 | RO-1 | 21 | 351 | | | | |
| 2 | RO-2 | 28 | 334 | | | | |
| 3 | RO-3 | 20 | 553 | | | | |
| 4 | RO-4 | 13 | 323 | | | | |
| 5 | RO-5 | 12 | 206 | | | | |
| | Total | 94 | 1,767 | | | | |



| | Total Number of Tests Conducted from April - June 2023 | | | | | | |
|-------|--|-------------|-----------|------------|--|--|--|
| S.No. | District Lab Name | April, 2023 | May, 2023 | June, 2023 | | | |
| 1 | DL Mirpurkhas | 9,040 | 12,182 | 10,508 | | | |
| 2 | DL Khairpur | 6,095 | 9,208 | 9,654 | | | |
| 3 | DL Jacobabad | 4,687 | 7,883 | 6,946 | | | |
| 4 | DL Hyderabad | 4,380 | 7,007 | 5,684 | | | |
| | Total | 24,202 | 36,280 | 32,792 | | | |



Training and Capacity Building

Lab and Pathology

Activities & Events (Head Office)



Signing of MoU between PPHI Sindh and Thinkwell Global regarding Strategic Purchasing for Primary Healthcare took place at PPHI Sindh's Head Office at Karachi.



Mr. Javed Ali Jagirani, CEO PPHI Sindh, and Dr. Sajid Shafiq, Program Director attended a meeting on Rain & Flood Emergency-22 Performance Review Session of Sindh Health Working Group. The meeting was chaired by Minister Health, Sindh, Dr. Azra Pechuho.







PPHI Sindh and ChildLife Foundation signed an MoU to extend ChildLife's telemedicine network to selected hospitals under PPHI Sindh's administrative control. This is another step towards the vision of "Every child within 30 minutes of quality, 24x7, emergency services across Sindh".





PPHI Sindh and NICVD signed an MoU to revolutionise the prevention of cardiovascular diseases. This groundbreaking collaboration aims to implement cutting-edge standard protocols at Primary Health Care facilities, ensuring optimal care for all.





Mr. Javed Ali Jagirani, CEO - PPHI Sindh, inaugurated GD Ketty Mumtaz after major RnR work in the Kacho area of Taluka Naudero, DO Larkana primary care.

Activities & Events (Head Office)

PPHI SINDH, Sukkur Region, hosted a handing-over ceremony of RUTF under the Building Healthy Family Activity #BHFA, USAID funded project implemented by Pathfinder International at Kausar Hospital in Khairpur. The US Ambassador, Minister of the Health & Population Welfare Department - Sindh were the Chief Guests at the ceremony. CEO PPHI Sindh, Parliamentary Secretary on Health, DG Health, DC Khairpur and representatives from USAID, UNICEF, WHO, WFP, Pathfinders, and other prominent names of MNCH such as Dr. Sahib Jan and Dr. Farhana were also present at the event.



PPHI Sindh signed an MoU with Health Department, Government of Sindh regarding handing over of 08 Government Dispensaries - 5 from UC Gujaro, one each from UC Gadap, Rehri and Gujru. The signing was oversaw by Minister Health, Sindh, Dr. Azra Pechuho.



The newly renovated BHU Plus Tahir Hingoro and BHU Plus Panjmoro District Matirai were inaugurated by CEO PPHI Sindh, Mr. Javed Ali Jagirani along with COO, Mr. Riaz Hussain Rahojoo, RD Hyderabad, Mr. Moula Bux Solangi and DM Matiari.

Activities & Events (Head Office)





PPHI Sindh received RUTF from USAID for Nutrition Support during an event. Acting Deputy Mission Director USAID - Miss Kayt Erdhal and DG Health Services Sindh - Dr. Muhammad Jumman Bahoto formally handed over the RUTF to Director Nutrition. Dr. Sajid Shafiq.



Mr. Riaz Hussain Rahoojo, COO PPHI Sindh attended the first Steering Committee meeting for the Sindh Human Capital Investment: 1000 Days Project that will be focusing on maternal & child health as well as nutrition plus womens economic empowerment chaired by Dr. Azra Pechuho, Minister Health and Population Welfare, GoS.



Minister Health and Population Welfare, Sindh, Dr. Azra Pechuho chaired a meeting on Transition of AAP to PPHI and UNICEF Nutrition Interventions in Sindh. Mr. Javed Ali Jagirani, CEO PPHI Sindh also attended it.



Dr. Nighat Shah, BoD Member, and Mr. Riaz Rahoojo, attended the Family Planning 2030 meeting chaired by Minister Health, Dr. Azra Pechuho to review maternal & child health, FP, nutrition, girls education and community behavioural change in Sindh.



Mr. Riaz Hussain Rahoojo, COO PPHI Sindh participated in FP2030 Working Group Meeting of Subgroup on "Quality of Services Technical Lead: DAFPAK-PSSD" held at Marriott Hotel Karachi chaired by Dr. Talib Lashari Technical Advisor CIP/PWD. Representative members from Pathfinder, Jhpiego, Greenstar, MSS, Chemonics, HANDS and Palladium group also attended the meeting.



PPHI Sindh met with UNICEF team to discuss the strengthening and scaling up of our partnership.



Performance Review Meeting of Regions Hyderabad and SBA was held under the chair of Mr. Javed Ali Jagirani, CEO PPHI Sindh along with COO, Mr. Riaz Hussain Rahoojo at PPHI Region Office Hyderabad.

Activities & Events (Head Office)

Repair & Renovation Schemes

Repair & Renovation Schemes - 2022-23

| Schemes | Total No. of Schemes | Schemes cancelled / No Major Work Required | No of Schemes Progress | No. of Schemes Completed | Budget Allocation Rs.M | Expenditure Rs.M |
|-------------------------------------|-------------------------|---|------------------------------|--------------------------------|------------------------------|---------------------|
| Major (New & carry forwarded) | 141 | 12 | 35 | 54 | 699.516 | 335.480 |
| Jamshoro (Sehwan) | 16 | 7 | 1 | 8 | 75.786 | 57.715 |
| Malir (Karachi) | 32 | 20 | 7 | 3 | 106.854 | 55.965 |
| RHC's / THQ Larkana | 8 | 0 | 0 | 8 | 66.568 | 17.771 |
| RHC's (Sindh) | 14 | 4 | 7 | 3 | 129.801 | 62.982 |
| Total | 211 | 43 | 50 | 76 | 1,078.53 | 529.913 |

BHU Yousuf Hajano - District Matiari



GD Motan Chandio - District Badin-B





| Schemes | Total No. of Schemes | Schemes cancelled / No Major Work Required | No of Schemes Progress | No. of Schemes Completed | Budget Allocation Rs.M | Expenditure Rs.M |
|---------|-------------------------|---|------------------------------|--------------------------------|------------------------------|---------------------|
| NSC's | 3 | 0 | 0 | 3 | 14.6 | 14.5 |
| UNICEF | 11 | 0 | 0 | 11 | 21.789 | 21.789 |
| UNFPA | 14 | 0 | 0 | 14 | 6.65 | 6.65 |
| Total | 28 | 0 | 0 | 28 | 43.04 | 42.94 |



پی پی ایچ آئی کی جانب سے مہیا کی جانے والی خدمات کے متعلق رہنمائی یا شکایت کی صورت میں مندرجہ بالا ہیلپ لائن پر مفت کال کریں یا مندرجہ ذیل ای میل، ويب سائن ياواڻس ايب پررابطه کريں۔

http://complaints.pphisindh.org **0800-77755 0300-7267744** i helpline@pphisindh.org

> PPHI Sindh Head Office, Bunglow C27/1, Block-2, Clifton, Karachi. Tel: +92 21 35872214, +92 21 35364045 | www.pphisindh.org To get news about PPHI Sindh like us

10 PPHISINDHOFFICIAL DPHIOFFICIAL 1 PPHISINDH

BHU Veehar - District Larkana







GD Roshanabad - District MPK-B

Donor Projects

Solarization of all remaining 602 HFs under Phase-V

- The solarization of the remaining 602 HFs in Phase-V is ongoing. Out of 32 solar systems items, 25 items of value 86 M Rs. have been delivered to all districts, 2 items of value 146 M Rs. are under manufacturing in China, and procurement for the remaining 5 items is in progress, expected to be finalized in 2 months.
- After a successful tender process, manufacturing for additional 2700 batteries is underway that will be delivered in 2 months. These batteries will replace the faulty ones across all districts, ensuring improved performance and power backup.

Operation and Maintenance

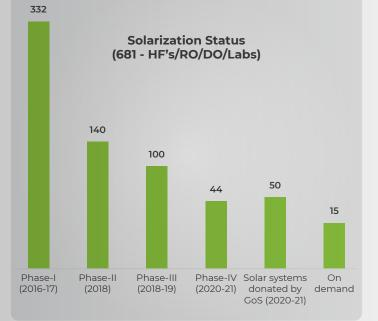
- Through Preventive maintenance PPHI Sindh Successfully maintained 383 solar inverters of Phase-I for another year Under maintenance contracts of 4.7 M Rs. Even after 5 years of usage. Which saved PPHI Sindh from the cost of new purchase i.e Approx. 68 M Rs.
- Successfully maintained 293 solar inverters of Phase-II & III for another year Under maintenance contract of 4.5 M Rs through preventive maintenance. Even after 4 years of usage. Which saved PPHI Sindh from the cost of new purchase i.e Approx. 55 M Rs.

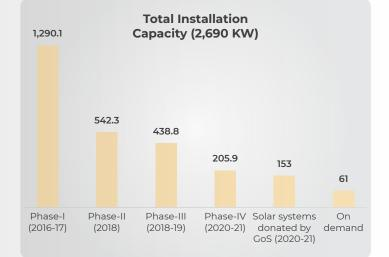
Upgradation of Solar Systems

Installation of additional Solar System have been carried out on the following Health facilities due to the increased demand of electricity to fulfill day to day operations.

| S. No. | District | Health Facility | |
|-----------|---------------------|----------------------------------|--|
| 1 | Tharparkar | RHC Khensar | |
| 2 | Shaheed Benazirabad | RHC Daur | |
| 3 | Malir | District Office Malir | |
| 4 | Malir | Dumba Goth Hospital | |
| 5 | Tando Jam | RHC Tando Jam (Trauma Center) | |
| 6 | Sanghar-B | MCHC Jaindo Rind | |
| 7 | Jamshoro | BHU Bihar Colony | |
| 8 | Shaheed Benazirabad | District Office | |
| 9 | GD Bajara | GD Bajara | |







Monitoring Highlights

- Revised monitoring tools and indicators.
- Commencement of consolidated monitoring reports from Head Office.
- Ensured effective coordination and monitoring through WhatsApp Groups.
- Conducted training of M&E teams.
- Improved Monitoring Visits Frequency & Coverage at HFs leading to improved punctuality, Labour room infrastructure and provision and medicine and supplies.
- Effective coordination with Third Party Monitoring (Minister's Monitoring Unit).
- Developed a digital application for tele-monitoring



Monitoring

Monitoring Visits

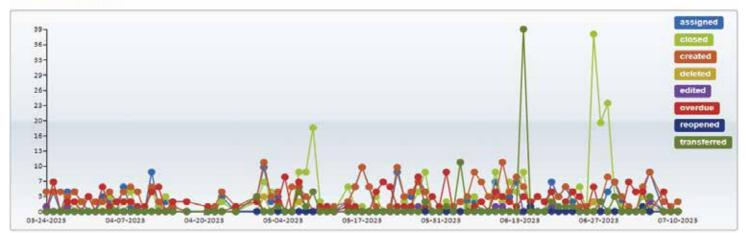
| 5 | Staff Details | Designation | Visits Count |
|--------|-------------------|--|-----------------|
| 5 | | Regional Director | 37 |
| 9 | Regional Staff | Regional Manager Monitoring & Evaluation | 371 |
| | Starr | Public Health Specialist | 174 |
| | | Regional Manager MNCH | 240 |
| t | | District Manager | 2,350 |
| r k | District | Executive Monitoring & Evaluation | 3,637 |
| | Staff | Medical Officer | 2,169 |
| 3 | | MNCH Coordinator | 1,714 |
| | | Social Organizer | 10,939 |
| | | Grand Total | 21,631 |

Summary of PPHI Sindh Complaint Management System

| Opened | Assigned | Overdue | Closed | Reopened | Deleted |
|--------|----------|---------|--------|----------|---------|
| 260 | 176 | 160 | 242 | 2 | 13 |

Report timeframe: 2023-08-06T19:00:00. = period: One Quarter V Refresh @

Ticket Activity 🛛



Employee(s) of the Month

